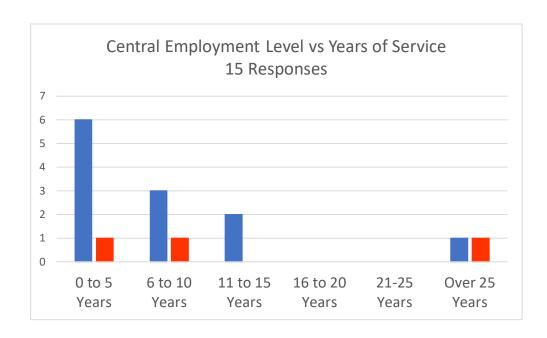
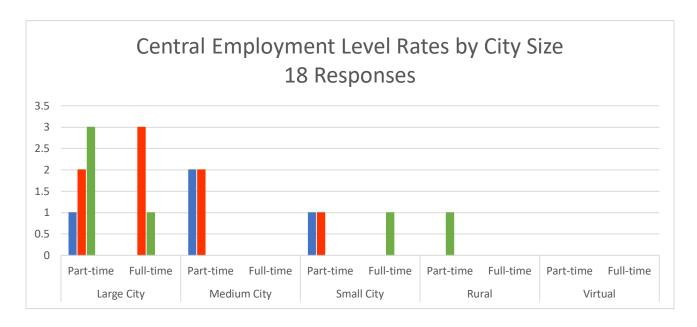
Central DMM Survey Responses

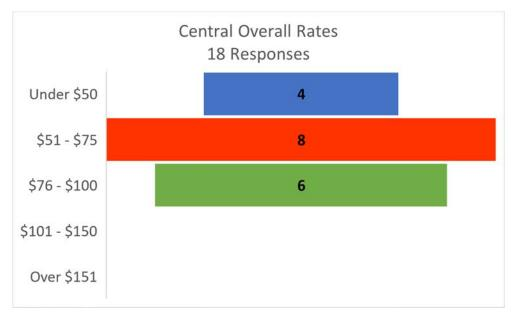


	0 to 5 Years	6 to 10 Years	11 to 15 Years	16 to 20 Years	21-25 Years	Over 25 Years	Total
Part-time	6	3	2	0	0	1	12
Full-time	1	1	0	0	0	1	3

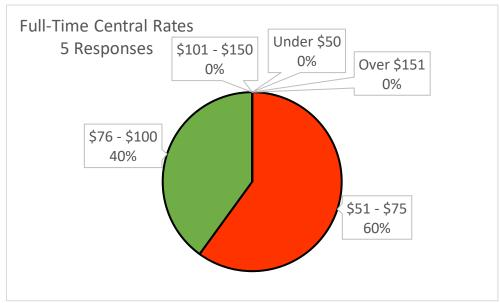


Client City Size	Large City		Medium City		Small City		Rural		Virtual		Total
Employment Level	Part	Full	Part	Full	Part	Full	Part	Full	Part	Full	
Under \$50	1	0	2	0	1	0	0	0	0	0	4
\$51 - \$75	2	3	2	0	1	0	0	0	0	0	8
\$76 - \$100	3	1	0	0	0	1	1	0	0	0	6
\$101 - \$150	0	0	0	0	0	0	0	0	0	0	0
Over \$151	0	0	0	0	0	0	0	0	0	0	0

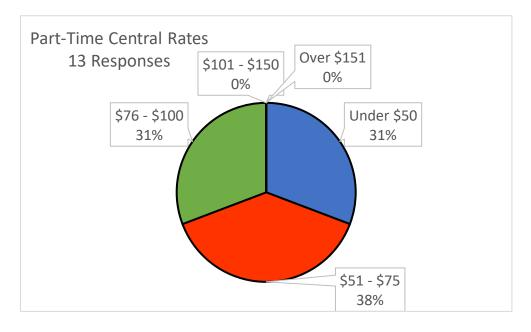
Central DMM Survey Responses



Rates	Responses			
Under \$50	4			
\$51 - \$75	8			
\$76 - \$100	6			
\$101 - \$150	0			
Over \$151	0			



Part-Time Rates	Responses
115.100	1125 2011000
Under \$50	0
\$51 - \$75	3
\$76 - \$100	2
\$101 - \$150	0
Over \$151	0



Full-Time			
Rates	Responses		
Under \$50	4		
\$51 - \$75	5		
\$76 - \$100	4		
\$101 - \$150	0		
Over \$151	0		