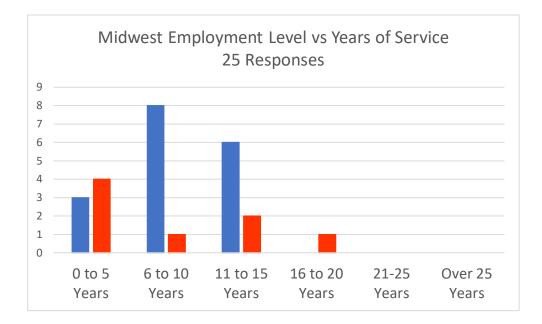
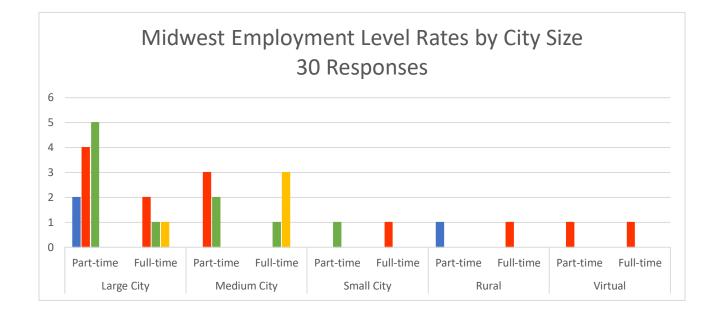
Midwest DMM Survey Responses

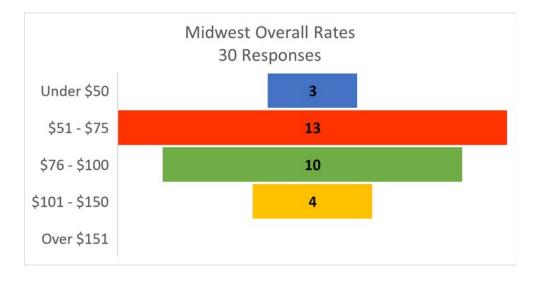


	0 to 5 Years	6 to 10 Years	11 to 15 Years	16 to 20 Years	21-25 Years	Over 25 Years	Total
Part-time	3	8	6	0	0	0	17
Full-time	4	1	2	1	0	0	8

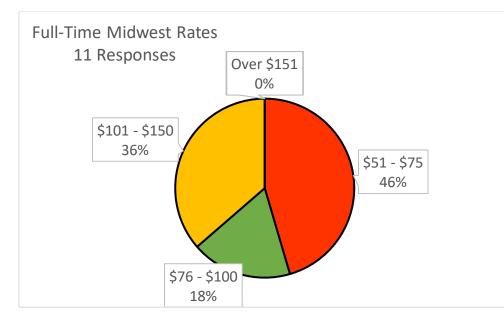


Client City Size	Large City		Medium City		Small City		Rural		Virtual		Total
Employment Level	Part	Full	Part	Full	Part	Full	Part	Full	Part	Full	
Under \$50	2	0	0	0	0	0	1	0	0	0	3
\$51 - \$75	4	2	3	0	0	1	0	1	1	1	13
\$76 - \$100	5	1	2	1	1	0	0	0	0	0	10
\$101 - \$150	0	1	0	3	0	0	0	0	0	0	4
Over \$151	0	0	0	0	0	0	0	0	0	0	0

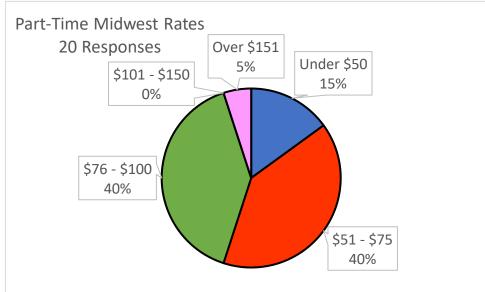
Midwest DMM Survey Responses



Rates	Responses			
Under \$50	3			
\$51 - \$75	13			
\$76 - \$100	10			
\$101 - \$150	4			
Over \$151	0			



Part-Time Rates	Responses
Under \$50	0
\$51 - \$75	5
\$76 - \$100	2
\$101 - \$150	4
Over \$151	0



Full-Time Rates	Responses
Under \$50	3
\$51 - \$75	8
\$76 - \$100	8
\$101 - \$150	0
Over \$151	1