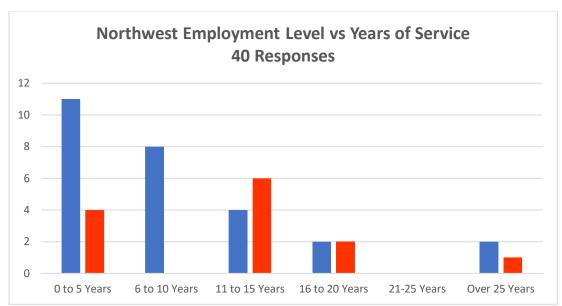
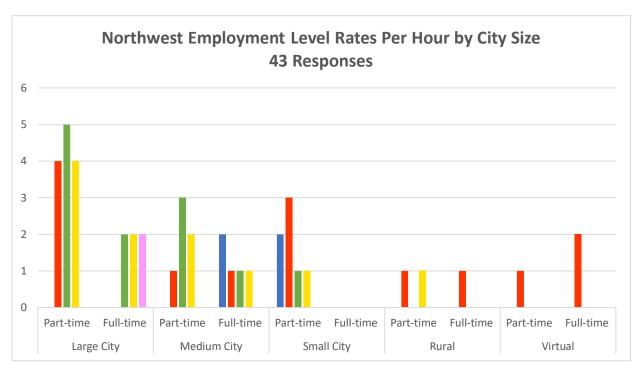
Northwest DMM Survey Responses

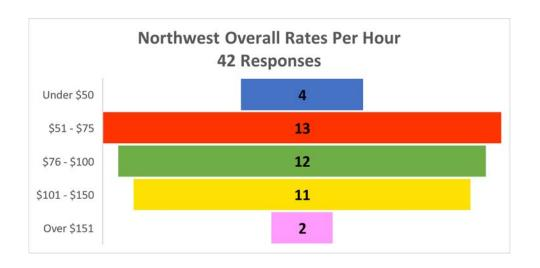


	0 to 5 Years	6 to 10 Years	11 to 15 Years	16 to 20 Years	21-25 Years	Over 25 Years	Total
Part-time	11	8	4	2	0	2	27
Full-time	4	0	6	2	0	1	13

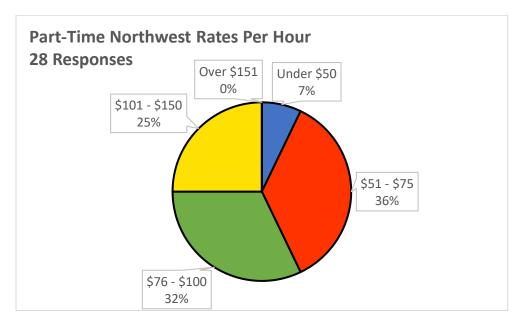


Client City Size	Large City		Medium City		Small City		Rural		Virtual		Total
Employment Level	Part	Full	Part	Full	Part	Full	Part	Full	Part	Full	
Under \$50				2	2						4
\$51 - \$75	4		1	1	3		1	1	1	2	14
\$76 - \$100	5	2	3	1	1						12
\$101 - \$150	4	2	2	1	1		1				11
Over \$151		2									2

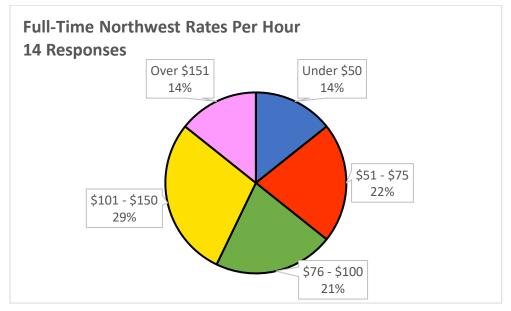
Northwest DMM Survey Responses



Rates	Responses
Under \$50	4
\$51 - \$75	13
\$76 - \$100	12
\$101 - \$150	11
Over \$151	2



Part-Time	
Rates	Responses
Under \$50	2
\$51 - \$75	10
\$76 - \$100	9
\$101 - \$150	7
Over \$151	0



Full-Time	
Rates	Responses
Under \$50	2
\$51 - \$75	3
\$76 - \$100	3
\$101 - \$150	4
Over \$151	2